彰源企業股份有限公司 FROCH ENTERPRISE CO., LTD.

法人說明會

- •Institutional Investors Conference
- Stan Shih Spokesperson

Disclaimer

- The predictive information provided in this presentation, including operation prospects, financial situations, and business predictions, is integrated from internal data and external economic development situations.
- The information in this presentation represents FROCH's knowledge of the future based on the data of the present time. It does not explicitly nor implicitly express or guarantee such information's accuracy or integrity or accountability. FROCH bears no responsibility for the updates or revisions of the information should any changes or adjustments be necessary in the future.
- The actual future outcome of the company in terms of operation results, financial situations, and business results may differ from the predicative information in this presentation. The reasons include, but are not limited to, the changes in market demand, regulatory policies, the integrated economic situations, and other risk factors that are not within the control of the company.

COMPANY PROFILE

TAIWAN PLANT

Land Size : 210,213m²

Individual/Consolidated

Sales Revenue Percentage: 75.7% (2021 H1)

CHINA PLANT

Land Size : 250,583 m

Individual/Consolidated

Sales Revenue Percentage: 24.3% (2021 H1)

MATERIAL

SOURCE OF MATERIAL

CHINA PLANT: 100% DOMESTIC

TAIWAN PLANT: 62% DOMESTIC 38% IMPORTED



INDUSTRIAL PIPES

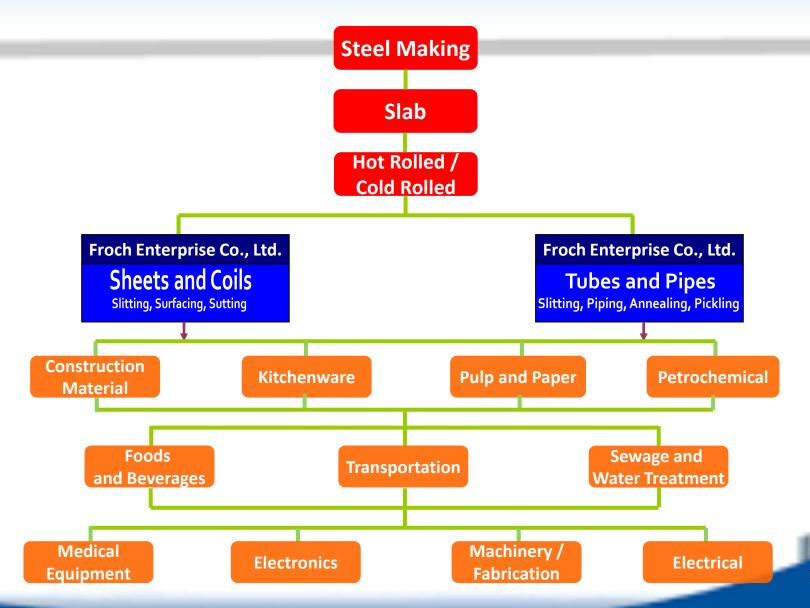


MECHANICAL TUBES





INDUSTRY PROPERTIES



INDUSTRIAL PIPES APPLICATIONS



Pulp and Paper



Petrochemical



Foods and Beverages

MECHANICAL TUBES APPLICATIONS


Hand Railing



Fencing



Escalators



STAINLESS STEEL SHEETS APPLICATIONS





Bulletin Boards





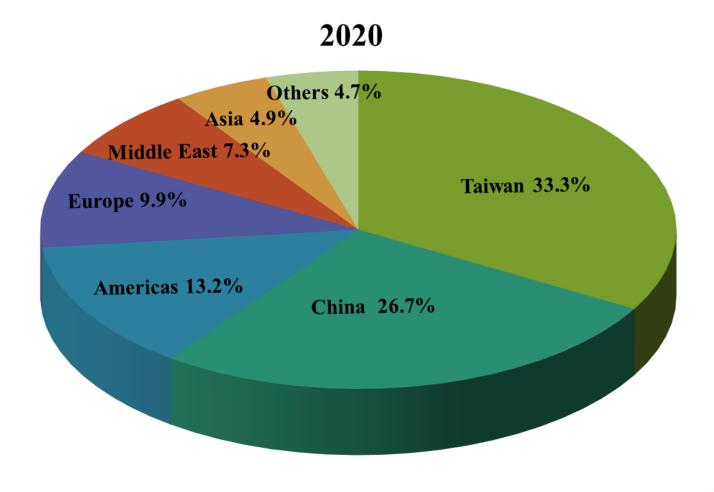
Elevators

Solar Panels

OPERATIONAL BRIEFING – PRODUCT MIX SALES PERCENTAGE

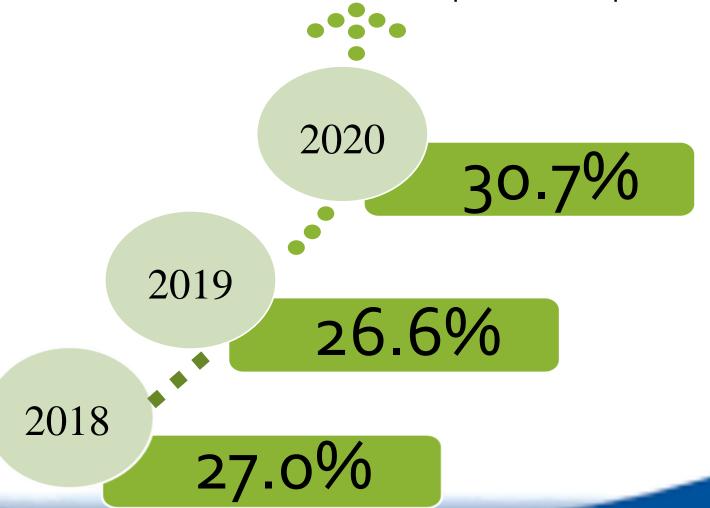
	Tubes and Pipes	Sheets and Coils	Consolidated Turnover (in NT\$ million)
2018	80.5%	19.5%	13,400
2019	79.9%	20.1%	11,980
2020	80.4%	19.6%	10,560
2021 H1	76.0%	24.0%	6,730

OPERATIONAL BRIEFING – SALES REGIONS PERCENTAGE



OPERATIONAL BRIEFING – STAINLESS STEEL TUBES AND PIPES


Taiwan's Stainless Steel Tubes and Pipes Consumption



OPERATIONAL BRIEFING –

STAINLESS STEEL TUBES AND PIPES

Taiwan's Stainless Steel Tubes and Pipes Export Quantity

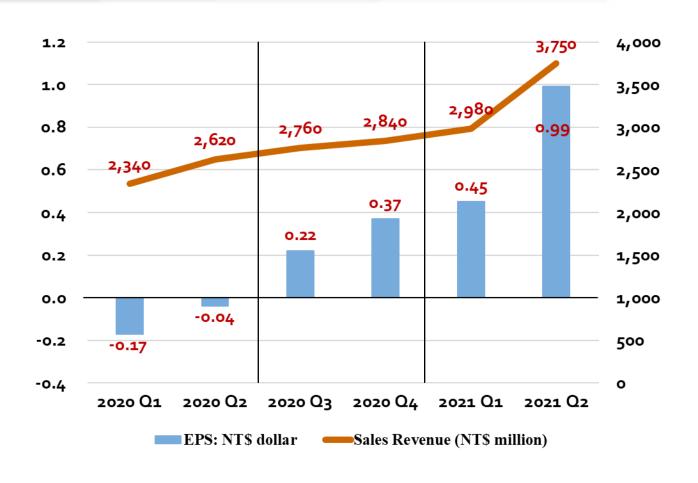


CONSOLIDATED FINANCIAL NUMBERS – LAST 3 YEARS

NT\$ million


YEAR ITEMS	2018	2019	2020	2021 H1
Sales	13,400	11,980	10,560	6,730
Gross Margin	1,780	1,220	930	1,070
Operating Profit	940	490	230	580
EPS	NT\$1.97	NT\$0.94	NT\$0.38	NT\$1.44

CONSOLIDATED SALES AND PROFITS 2020 and 2021 H1



COMPETITIVE ADVANTAGE

Comprehensive Product Range –
 Satisfy Customers' One-stop Shopping Needs







COMPETITIVE ADVANTAGE-QUALITY CERTIFICATIONS

2. Advanced Technology among Competitors

- 1993: Froch was accredited with ISO-9001 by Lloyd's Register Quality Assurance.
- 1996: Froch was accredited with ISO-9001 by Bureau of Standards, Metrology, and Inspections, Ministry of Economic Affairs.
- 1999: Froch was accredited with ISO-14001 by Lloyd's Register Quality Assurance.
- 2001 : Quality Assurance Laboratory was accredited with ISO 17020 and ISO 17025
- 2005: Froch was accredited with LR Ship Building Approval.
- 2009: Froch was accredited with JIS by Japan Quality Assurance Organization (JQA).
- 2018: Developing ISO-45001 Occupational Safety and Health System.

行銷網路 DISTRIBUTION NETWORKS

COMPETITIVE ADVANTAGE



- Thousands of customers domestically
- Sales to more than 100 countries globally. Hualian,

非洲 Africa	
A01 阿爾及利亞	Algeria
A02 剛果	Congo
A03 埃及	Egypt
A04 肯亞	Kenya
A05 馬達加斯加	Madagascar
A06 模里西斯	Mauritius
A07 納米比亞	Namibia
A08 奈及利亞	Nigeria
A09 加納	Republic of Ghana
A 40 THE	Court Africa

A11 塵洛哥

Kingdom of Morocco

B01	阿根廷	Argentina
B02	貝里斯	Belize
B03	玻利維亞	Bolivia
B04	巴西	Brazil
B05	加拿大	Canada
B06	智利	Chile
B07	哥倫比亞	Colombia
B08	哥斯大黎加	Costa Rica
B09	古巴	Cuba
B10	多明尼加	Dominican Rep
B11	厄瓜多	Ecuador
B12	薩爾瓦多	El salvador

美洲 North & South America

B13 瓜地馬拉	Guatemala
B14 蓋亞納	Guiana
B15 宏都拉斯	Honduras
B16 墨西哥	Mexico
B17 巴拿馬	Panama
B18 巴拉圭	Paraguay
B19 祕魯	Peru
B20 蘇利南	Surinam Rep
B21 美國	United States
B22 烏拉圭	Uruguay
B23 委內瑞拉	Venezuela

亞洲 Asia	
C01 巴林	Bahrain
C02 孟加拉	Bangladesh
C03 中國大陸	China
C04 阿聯	Emirates
C05 香港	Hong Kong
C06 印度	India
C07 印尼	Indonesia
C08 伊朗	Iran
C09 以色列	Israel
C10 日本	Japan
C11 約旦	Jordan
C12 韓國	Korea
C13 科威特	Kuwait

Lebanon

C14 黎巴嫩

C15 澳門	Macao
C16 馬來西亞	Malaysia
C17 馬爾地夫	Maldives
C18 巴基斯坦	Pakistan
C19 菲律賓	Philippines
C20 卡達	Qatar
C21 沙烏地阿拉伯	Saudi
C22 新加坡	Singapore
C23 斯里蘭卡	Sri Lanka
C24 台灣	Taiwan
C25 泰國	Thailand
C26 土耳其	Turkey
C27 越南	Viet Nam


歐洲 Europe	
D01 奥地利	Austria
D02 比利時	Belgium
D03 賽普勒斯	Cyprus
D04 捷克	Czech
D05 愛沙尼亞	Estonia
D06 芬蘭	Finland
D07 法國	France
D08 德國	Germany
D09 希臘	Greece
D10 愛爾蘭	Ireland
D11 義大利	Italy
D12 立陶宏	Lithuania

etherla
orway
oland
ortugal
ussia
pain
weden
witzerl
kraine
nited K

E01 澳大利亞	Australia
E02 斐濟	Fiji
E03 紐西蘭	New Zealar

19





Stainless steel pipe is necessary to be used in everywhere in our modern life. In applications for construction, pluming, household hydro & gas, oil pipeline, process pipe line, storage tank pipeline, and automotive industry, stainless steel pipe is the best choice. We produce the highest quality products to satisfy the needs of all industries.













1.1

12